Kondo effect in defect-bound quantum dots coupled to NbSe₂

T. R. Devidas¹, Tom Dvir¹, Enrico Rossi¹, and Hadar Steinberg¹,*

¹The Racah Institute of Physics, The Center for Nanoscience and Nanotechnology, The Hebrew University, Jerusalem 91904, Israel ²Department of Physics, William & Mary, Williamsburg, Virginia 23187, USA

(Received 7 December 2022; revised 15 February 2023; accepted 16 February 2023; published 6 March 2023)

We report the fabrication of a van der Waals tunneling device hosting a defect-bound quantum dot coupled to NbSe₂. We find that upon application of a magnetic field, the device exhibits a zero-bias conductance peak. The peak, which splits at higher fields, is associated with a Kondo effect. At the same time, the junction retains conventional quasiparticle tunneling features at finite bias. Such coexistence of a superconducting gap and a Kondo effect are unusual, and are explained by noting the two-gap nature of the superconducting state of NbSe₂, where a magnetic field suppresses the low-energy gap associated with the Se band. Our data shows that van der Waals architectures, and defect-bound dots in them, can serve as an effective platform for investigating the interplay of Kondo screening and superconducting pairing in unconventional superconductors.

DOI: 10.1103/PhysRevB.107.094502

I. INTRODUCTION

The Kondo effect [1] is responsible for the low temperature resistivity upturn in metals with dilute magnetic impurities [2], and is a paradigmatic problem in condensed matter physics. In the Kondo effect, the coupling of a single spin to a metallic environment causes the formation of a magnetic screening cloud. It embodies the complexity arising when a single particle interacts with a many-body environment, and was studied extensively using electronic transport through GaAs quantum dots (QDs) [3], and later carbon nanotubes [4] and single molecules [5]. In these systems, the effect manifests itself as an enhancement of the electronic conductance due to correlations between the source and drain mediated by an unpaired spin localized within the QD.

A natural extension of the Kondo problem involves coupling a QD to one or two superconducting leads. The first experimental study where a QD in the Kondo regime was coupled to superconducting (S) source and drain electrodes was reported by Buitelaar *et al.* [6]. In this S-QD-S geometry, the electron number in the impurity level was tuned to an odd value via electronic gating. The SU(2) Kondo signature—zero-energy state—was observed whenever the Kondo temperature T_K became the dominant energy scale in the system. Such an observation falls in line with the theory of many-body singlet state for the Kondo ground state, which can create a Kondo signature whenever the binding energy of the Kondo singlet exceeds the superconducting energy gap Δ [7].

Later studies have shown that even when the zero-bias Kondo feature is suppressed, an applied source-drain bias $V_{SD} = \Delta$ reveals the formation of a Kondo resonance within the QD, the strength of which appears to follow a scaling law defined by the competition between Δ and $k_B T_K$ [7,8], where k_B is the Boltzmann constant. This competition underlies a rich set of physical phenomena involving the Andreev reflection at the QD-S interface and the Kondo singlet formation at the QD-N (normal) interface [7,9,10]. Theoretical studies have suggested that adopting a hybrid N-QD-S geometry would allow a more rigorous approach in studying these dynamics [7,11–13].

Experimental realizations of N-QD-S devices typically rely on clean semiconductor nanowires (GaAs, InAs) [14], coupled to superconductor materials that could be evaporated as electrodes (Pb, Nb, Al, MoRe). The advent of van der Waals (vdW) materials now enables the study of a whole library of materials with diverse ground states [15]. Specifically, the transition metal dichalcogenides (TMD) family contains candidate two-dimensional (2D) superconductors (NbSe₂, NbS₂, PdTe₂) that exhibit superconductivity from the bulk regime to the monolayer limit [16]. Insulators such as MoS₂, WSe₂, and hexagonal boron nitride (hBN) have been successfully implemented as barriers in tunnel junctions [17–19] and have been shown to host atomic defects [20–22] which could be used as QDs [23–25].

In this work we demonstrate that a Kondo effect can also be realized by coupling a QD to a layered superconductor. To place a QD in close proximity to a layered superconductor, we make use of naturally occurring defects in a TMD semiconductor tunnel barrier placed on top of the superconductor NbSe₂. As we have shown in previous studies, such defect-bound dots may couple strongly to the SC, giving rise to Andreev bound state (ABS) subgap conductance features [21]. Conversely, when the QD is weakly coupled, it can serve as a sensitive spectral [22] or compressibility [25] probe. In the present case, we find a telltale zero-bias conductance peak which sets in at finite in-plane and out-of-plane magnetic field. The peak splits at higher magnetic fields, consistent with a Kondo feature. In NbSe2, tunneling measurements resolve two gaps [17,26]. Here we find that the Kondo feature is correlated with a suppression in the spectral signature of the lower of these two energy gaps, associated

^{*}hadar@phys.huji.ac.il

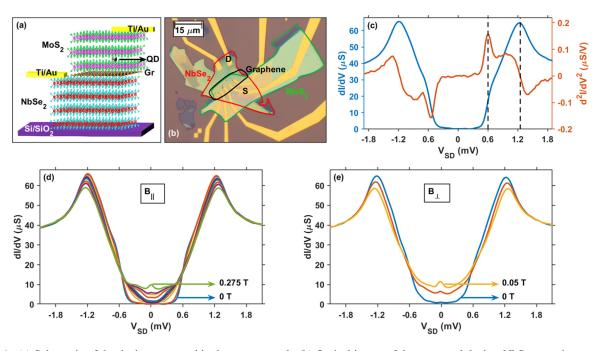


FIG. 1. (a) Schematic of the device measured in the current work. (b) Optical image of the measured device. NbSe₂, graphene, and MoS₂ flakes are outlined and labeled in different colors for easier identification. S and D indicate the source and drain electrodes, respectively. (c) Left *y* axis: Differential conductance (dI/dV) spectrum of the NbSe₂-graphene-MoS₂ tunnel junction depicted in (b), Right *y* axis: Derivative of the differential conductance (d^2I/dV^2) spectrum measured at 28 mK. The black dashed lines track the two NbSe₂ gaps present in the spectrum at 0.6 and 1.25 mV. (d) and (e) Evolution of the tunneling spectrum as a function of parallel $(B_{||})$ and perpendicular magnetic field (B_{\perp}) , respectively, for low magnetic field values.

with the Se band. The correlation of the peak value with the suppression of the second gap tunneling feature suggests that the Kondo effect is mediated by carriers belonging to the Se-derived band, which turns normal at a low magnetic field, while the larger Nb-derived gap remains stable. Our results suggest that defect-bound QDs can be used to study the Kondo effect in unconventional van der Waals layered superconductors.

II. EXPERIMENTAL DETAILS

The schematic of the MoS₂-graphene-NbSe₂ vdW heterostructure is shown in Fig. 1(a) and the optical image of the measured device reported in this work is shown in Fig. 1(b). MoS₂, graphene, and NbSe₂ are exfoliated independently on Si/SiO₂ (285 nm oxide) substrates. The desired flakes of three to four layers of MoS₂ (tunnel barrier), monolayer graphene, and bulk NbSe₂ are chosen by optical contrast. The MoS_2 barrier flake is first picked up using the polycarbonate (PC) technique. Graphene is subsequently picked up using the van der Waals interaction between MoS₂ and graphene. The picked up heterostructure is then transferred onto a 25nm-thick bulk NbSe₂ flake. The process is carried out in a glovebox under an argon atmosphere. Standard e-beam lithographic techniques are used to pattern tunnel electrodes and Ohmic contacts on MoS₂ and NbSe₂, respectively. Ti/Au electrodes are evaporated using an e-beam evaporator with an additional argon ion milling step prior to the Ohmic contact deposition step, so as to obtain better contact on the NbSe₂ flake. No contacts are made to the graphene flake.

III. RESULTS

The tunneling differential conductance (dI/dV) of the MoS_2 -graphene-NbSe₂ stack at 28 mK and B = 0 T is shown on the left y axis of Fig. 1(c). The spectrum exhibits welldefined quasiparticle peaks and a hard gap, manifested in a ratio of over 100 between the conductance outside the gap (G_N) and zero-bias conductance (G_0) . Such a hard gap, seen in our earlier studies on NbSe₂ tunneling devices [17,18], attests to the quality of the tunnel junction, which suppresses two-particle tunneling contributions. The second derivative of the tunneling current (d^2I/dV^2) , plotted in the right y axis of Fig. 1(c), shows a clear separation between two distinct features marked by black dashed lines. These two features correspond to the higher energy gap, $\Delta_1 = 1.25$ mV, and the lower energy gap, $\Delta_2 = 0.6$ mV. These were identified in the past as related to the two superconducting bands in NbSe2the 2D-like niobium d-orbital bands around the Γ , K points, associated with Δ_1 , and selenium-derived p orbitals, which form a small three-dimensional (3D) Fermi surface around the Γ -point, associated with Δ_2 [17,18,26,27].

Interestingly, the tunneling spectrum does not reveal any signature which can be associated with the graphene layer. This can be understood considering that for only a small range of twist angles can graphene's Fermi pockets have some overlap with the Fermi pockets of a TMD like NbSe₂ [28]. As a result, the graphene spectrum may be decoupled from the NbSe₂.

Figure 1(d) shows the evolution of the tunneling spectra as a function of in-plane magnetic field (B_{\parallel}) applied parallel to the sample plane. The observed spectra evolve in a way

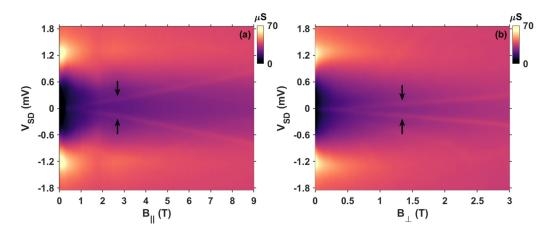


FIG. 2. Color map of the dI/dV spectrum in (a) in-plane magnetic field (B_{\parallel}) and (b) out-of-plane magnetic field (B_{\perp}) . The black arrows in (a) and (b) indicate the Zeeman split features.

which is not characteristic of NbSe₂ devices measured in the past [17]: First, we find that the superconducting gap is filled even by the application of a very low field. Second, a zero-bias conductance peak (ZBCP) develops at $B_{\parallel} = 0.275$ T. In what follows, we discuss possible mechanisms for these features.

Zero-bias spectral features are rather common in proximity superconducting devices, and may have a number of possible origins. They could be associated with Andreev bound states (ABS) residing on the surface of a *d*-wave superconductor [29], or with constructive superposition of bound states formed by reflectionless tunneling at diffusive N-S junctions [30,31].

Zero-bias states may appear when a QD, proximitycoupled to a superconductor, forms a local Andreev bound state which undergoes a singlet-doublet transition [32,33]. Conversely, when the QD is weakly coupled to both SC (Γ_{SC}) and normal (Γ_N) leads, i.e., $\Gamma_{SC,N} << \Delta$, QD-SC transport is dominated by single-electron resonant tunneling. In this regime, the spectrum exhibits sharp conductance peaks, but these can appear both above the gap and below it, when the density of states (DOS) is not zero. In a recent publication [22] we have reported the use of such a weakly coupled QD as a sensitive spectrometer.

The zero-bias conductance peak also appears as a response to out-of-plane magnetic field B_{\perp} as seen in Fig. 1(e). To further study the nature of this peak, we track its evolution as magnetic fields are applied in directions parallel and perpendicular to the sample plane. Figure 2(a) represents a color scale map of the tunneling spectra vs B_{\parallel} extending to 9 T. Following the evolution of the zero-energy state that switches on at 0.275 T [Fig. 1(d)], the peak persists at the same energy until a magnetic field induced splitting of the state into two distinct features is observed at 1 T. The splitting is symmetrical in V_{SD} with respect to zero.

Although such linear dispersions are regularly observed in ABS, here we argue that these features are unlikely to be related to ABS, on two grounds. First, ABS features in NbSe₂ usually appear at finite bias, and may converge to zero at finite field. They are observed starting at zero magnetic field and do not require a finite field to be visible. Second, ABS features in NbSe₂ tunnel devices are observed only in very thin flakes. In any flake thicker than a few layers, the in-plane magnetic field introduces a subgap tunneling signal which obscures them [21].

We are thus led to propose that the observed feature, the zero-bias conductance peak at a finite field, is associated with a Kondo origin.

The split states are separated by $2E_Z$ [3,34], $E_Z = \pm g\mu_B B$ being the Zeeman energy, with a Landé g factor (1.67 ± 0.04). A similar trend is observed in the evolution of the spectrum in B_{\perp} with a field induced splitting appearing at 0.6 T, shown in Fig. 2(b). The value of the Landé g factor obtained from out-of-plane data is 1.94 ± 0.04. We note that similar values have been seen in the past for atomic defect QDs [21,22].

The Kondo effect sets in below a Kondo temperature $T_{\rm K}$ which can be obtained through temperature dependence or through the profile of the zero-bias conductance peak. Temperature dependence measurements of the zero-bias conductance peak ($B_{\perp} = 25$ mT) are carried out from 28 mK to 419 mK, beyond which the peak is no longer detectable above the background. A selection of these plots is shown in Fig. 3(a). The maximal zero-bias conductance at 28 mK is 11.1 μ S = 0.14 e^2 /h. Figure 3(b) shows a semilog plot of zero-bias conductance peak heights as a function of temperature, where peak height values are obtained after suitable background subtraction. The data is fit to an empirical equation (1) derived from the numerical renormalization group (NRG) theory for the Kondo ground state [3,6].

$$G(T) = \frac{G_{\max}}{\left[1 + \left(2^{\frac{1}{s}} - 1\right)\left(\frac{T}{T_{K}}\right)^{2}\right]^{s}}$$
(1)

where G_{max} is the maximum conductance at the lowest temperature measured, T_{K} is the Kondo temperature, and s is a dimensionless value related to the spin state of the electron in the QD. The best fit to the data (solid red line) yields $G_{\text{max}} = 0.0695 \pm 0.003 \ e^2/\text{h}$; $T_{\text{K}} = 153 \pm 6 \text{ mK}$ (13.2 µeV), and $s = 1.4 \pm 0.3$.

Clearly, the exponent *s* deviates from the value s = 0.22, expected for a spin 1/2 system at the Kondo regime [3,6]. Values removed from 0.22 could indicate that the QD is in the mixed-valence regime, which is seen when its energy is close to resonance, or, alternatively, that the spin is not 1/2. However, there are a few reasons we think this is unlikely

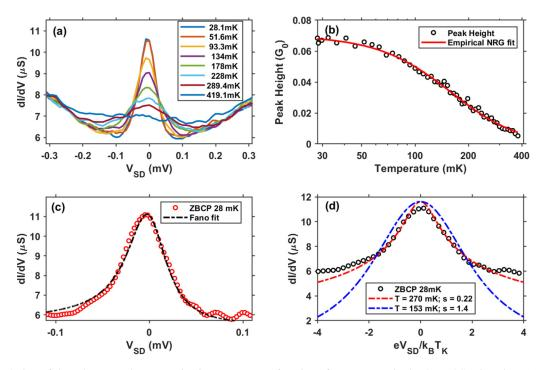


FIG. 3. Evolution of the subgap conductance (dI/dV) spectra as a function of temperature in the QD-NbSe₂ junction. (a) Scans at select temperatures. (b) Kondo peak heights as a function of temperature, after suitable background subtraction, fitted (red solid line) to the NRG-derived empirical equation [3,6]. (c) The zero-bias conductance peak at 28 mK, fit to the Fano function [35] to extract the value of HWHM which defines T_K [36]. (d) The zero-bias conductance peak at 28 mK, fit to the equation derived by Kretinin *et al.* [37] to different values of T_K and *s*.

in our case: (i) For S >1/2, the Kondo temperature ($T_{\rm K}$) can be lower than the values that we can extract from our measurements; and (ii) the temperature dependence of the ZBCP might have contributions arising from processes extrinsic to Kondo screening and, as we show below, an analysis that effectively takes into account the effect of such processes returns a value of $s \approx 0.22$.

It is also possible to evaluate $T_{\rm K}$ from the conductance feature line shape. In a N-QD-S system, the half-width at half maximum (HWHM) of the peak at the lowest temperature is directly related to $T_{\rm K}$ [36]. Since the Kondo state involves an interaction between a discrete state (QD) and continuum (N lead), we use the Fano function [35] to extract the HWHM [Fig. 3(c)]. The function is defined as

$$G(V_{\rm SD}) = A \frac{(\varepsilon + q)^2}{(1 + \varepsilon^2)} + B; \varepsilon = \frac{(V_{\rm SD} - \varepsilon_0)}{\Gamma_d}$$
(2)

where ε_0 is the resonance energy (0 eV in the present data), A and B are constants, Γ_d is the HWHM, and q is a phenomenological dimensionless shape parameter. The HWHM obtained is $\Gamma_d = 25.8 \pm 6 \ \mu\text{eV}$, which corresponds to $T_K =$ $300 \pm 70 \ \text{mK}$. The other parameters obtained from the fit are $A = -5.5 \pm 0.7 \ \mu\text{S}$, $B = 0.11 \pm 0.06 \ \mu\text{S}$, $q = 0.10 \pm 0.05$.

The ambiguity in the extracted Kondo temperature has been observed earlier on N-QD-N devices also [37,38]. Kretinin *et al.* [37] improved on the earlier NRG formula by suggesting that analyzing the zero-energy state at the lowest temperature as a function of a normalized energy scale $v \equiv eV_{\rm SD}/(k_{\rm B}T_{\rm K})$ is a more reliable method to extract the correct Kondo temperature of the system. It was based on the argument that temperature-dependence data might have additional features arising from non-Kondo origin incorporated in the zero-energy state, as a result of which the extracted $T_{\rm K}$ would not define the Kondo state alone. The argument might hold for the anomaly in the value of *s* parameter we obtained using the empirical formula fit.

Using the equation proposed by Kretinin et al.,

$$G(T = 0, \nu) = \frac{G_{\max}}{\left[1 + \left(2^{\frac{1}{s}} - 1\right)^{\frac{\nu^2}{\pi}}\right]^s},$$
(3)

and assuming our base temperature is close to the condition T = 0, we plot our 28 mK data [Fig. 3(d)] along with two curves generated using Eq. (3). We notice that the curve generated by the T_K and s values obtained from the temperature-dependence fit (blue dash dot) does not replicate the behavior of the measured data. However, for the values T_K = 270 mK (23.26 µeV) and s = 0.22 (red dash dot), the curve closely follows the measured data.

IV. DISCUSSION

The results presented so far suggest that the zero-bias conductance peak we observe is indeed associated with a Kondo feature. Yet the larger gap $\Delta_1 = 1.25$ mV is far greater than k_BT_K , regardless of the method we choose to evaluate T_K . Although theoretical models do suggest that such a coexistence is possible, with a zero-bias feature retained even when $k_BT_K \ll \Delta$ [7,11,39,40], most experiments carried out so far on N-QD-S and S-QD-S systems by various groups [6,8– 10,36,41–43] do not observe Kondo features at this limit.

Here we suggest that the coexistence between the Kondo effect and superconductivity is a consequence of the two-gap

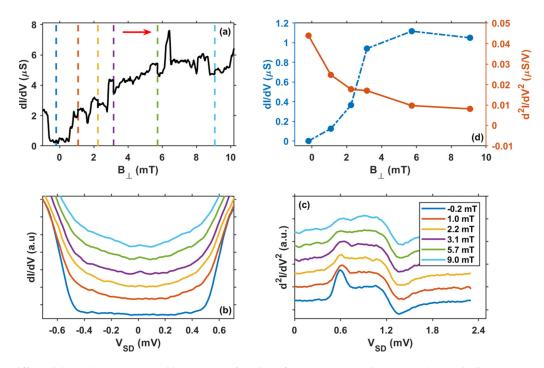


FIG. 4. (a) Differential conductance at zero bias (G_0) as a function of B_{\perp} at mT resolution. The red arrow indicates the sweep direction of the B_{\perp} . (b) Sub gap tunneling spectra at various field values indicated by the colored dashed lines in (a). (c) Second derivative of the tunneling current at field values indicated by colored dashed lines in (a). (d) Zero-bias conductance peak height (left y axis) and height of the feature at 0.6 mV in second derivative of tunneling current (right y axis) as a function of B_{\perp}

nature of NbSe₂. Since we observe the Kondo zero-energy state even at fields far from critical fields of bulk 2H-NbSe₂, $H_{c2}^{\perp} \approx 4$ T, $H_{c2}^{\parallel} \approx 17$ T [44], the normal electrons must be associated with a superconducting band that turns normal even at such low fields. As discussed previously, bulk NbSe₂ has two superconducting gaps, one associated with niobium-based bands around the Γ and K points and a second proximitized inner gap from the small selenium-based bands around the Γ point [17,27], whose signatures are observed at 1.25 and 0.6 mV, respectively.

To elucidate the role of the Se-derived band in mediating the Kondo effect, we examine the correlation between the appearance of a zero-energy state and the closing of the second-band's gap in the presence of an out-of-plane magnetic field (Fig. 4). The out-of-plane magnetic field is chosen since the inner gap exhibits a stronger response to its onset [18]. Figure 4(a) shows the zero-bias conductance as a function of B_{\perp} as it is swept in the positive direction (indicated by the red arrow). A complete data set tracing the zero-bias conductance G_0 from negative to positive fields is shown in Supplemental Fig. 1 in the Supplemental Material [45]. The conductance reaches the lowest value of 0.16 μ S at $B_{\perp} = -0.2$ mT, where the tunneling spectrum reaches a subgap conductance typical of a hard-gap NbSe₂ junction [17]. At this limit, there is no indication of a zero-bias conductance peak.

As B_{\perp} is increased, G_0 increases in discrete steps of \approx 1 µS, observed at 1.0, 2.2, and 3.1 mT. As B_{\perp} is further increased, the G_0 increase becomes continuous. Tunneling spectra are measured for fields that mark a discrete increase in G_0 [Fig. 4(b)] and also at two higher fields. The second derivative of tunneling current as a function of magnetic field is plotted in Fig. 4(c). The data in Figs. 4(b) and 4(c) are offset

along the y axis for clarity. We observe that the first signature of a distinct zero-bias peak appears at a field of 3.1 mT and persists at higher fields. Simultaneously, the feature at 0.6 mV corresponding to the Se-derived superconducting bands loses prominence until it is difficult to resolve from its background.

Figure 4(d) shows the evolution of the zero-bias conductance peak height (left y axis) and the height of the feature in the second derivative of tunneling current (right v axis) corresponding to the inner Se superconducting band at 0.6 mV. An inverse correlation is evident from the data: The peak at 0.6 mV is the strongest at -0.2 mT, where the conductance at zero bias reaches the lowest value. With reduction in height of the feature in magnetic field, the zero-bias conductance feature grows in strength. The reduced height of the zero-bias conductance peak at higher fields can be attributed to the higher background conductance with magnetic field. Supplemental Fig. 2 in the Supplemental Material [45] shows the individual subgap tunneling spectra shown in Fig. 4(b) with their background conductance. The discrete jumps ($\approx 1 \mu S$) in the zero-bias conductance with magnetic field can be associated with the discrete entry of vortices in the tunnel junction area of $NbSe_2$ [18]. This correlation thus supports the interpretation that the Se band turning normal could assist in the spin-flip cotunneling event, as depicted in the schematic Fig. 5(a). Interestingly, we have shown in a previous work that in the weak coupling limit, a defect-bound QD favors coupling to the Se band over coupling to the Nb bands [22].

To better understand the origin of the observed zero-bias conductance peak, we study a Kondo model in which we treat the weakly coupled QD as an impurity, with magnetic moment **S**, placed at position **R**. The Hamiltonian for the electrons in NbSe₂ can be written as $H = H_0 + H_J$, where

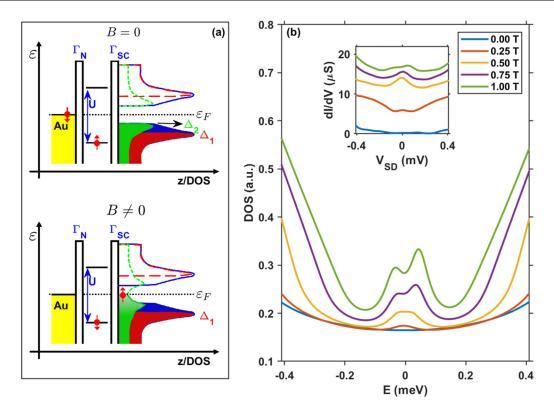


FIG. 5. (a) Schematic of spin-flip cotunneling event (above) prohibited at zero applied magnetic field due to absence of states within the superconducting gap and (below) allowed via filled second band in NbSe₂ in an applied magnetic field. (b) Subgap density of states of NbSe₂ as a function of $B_{||}$, obtained via a large N expansion with a broadening $\delta = 0.04$ meV. The inset shows the experimental differential tunneling conductance data for the same values of $B_{||}$.

 $\sigma =$

 H_0 is the Hamiltonian when no QD is present, and H_J describes the coupling of the QD to the electrons in NbSe₂. In the Kondo limit $H_J = J \sum_{\sigma \sigma'} c_{\mathbf{R}\sigma}^{\dagger} \boldsymbol{\tau}_{\sigma \sigma'} c_{\mathbf{R}\sigma'} \cdot \mathbf{S}$, where J > 0 is the antiferromagnetic coupling between the QD and NbSe₂ electronic states, τ_i are the Pauli matrices in spin space, and $c_{\mathbf{R}\sigma}^{\dagger}$ and $c_{\mathbf{R}\sigma}$ are the creation and annihilation operators, respectively, for an electron at position **R** with spin σ . To treat the interaction between S and the electrons we use the large-N expansion [46,47]. The large-N expansion has been shown to give accurate results, in agreement with other methods such as the numerical renormalization group (NRG) approach [48,49], when the impurity is isolated and the Kondo problem has only one channel. The electrons' density of states $\rho(\varepsilon)$ is the key property that determines the features of the Kondo effect. Here, instead of assuming a constant $\rho(\varepsilon)$, or a prescribed form [50-52], we use the density of states extracted for different values of the magnetic field from spectroscopic measurements on few-layer superconducting NbSe₂ [17]. One important aspect of using the experimentally obtained $\rho(\varepsilon)$ is that it allows us to correctly capture the effect of B on it, and therefore the unusual evolution of the Kondo peak with B. In the large-N expansion S is expressed in terms of auxiliary creation (annihilation) fermionic operators f^{\dagger}_{σ} (f_{σ}) satisfying the constraint $n_f = \sum_{\sigma} f_{\sigma}^{\dagger} f_{\sigma} = 1$, with $\sigma = 1, \dots, N$, so that $H_J = J \sum_{\mathbf{k},\mathbf{k}',\sigma,\sigma'} c^{\dagger}_{\mathbf{k}\sigma} c_{\mathbf{k}'\sigma'} f^{\dagger}_{\sigma'} f_{\sigma}$, with $c^{\dagger}_{\mathbf{k}\sigma}$ ($c_{\mathbf{k}\sigma}$) the creation (annihilation) operators for an electron with momentum \mathbf{k} and spin σ . In the remainder we assume $|\mathbf{S}| = 1/2$ and therefore set N = 2. We decouple the quartic interaction term H_J via the mean-field $m \sim \sum_{\mathbf{k},\sigma} \langle \hat{f}_{\sigma}^{\dagger} \hat{c}_{\mathbf{k}\sigma} \rangle$.

The constraint $|\mathbf{S}| = 1/2$ is satisfied by the requirement that $n_f = 1$, and this is enforced via a Lagrange multiplier, μ_f , which plays the role of the chemical potential of the *f* electrons. By minimizing the effective action corresponding to $H = H_0 + H_J$, within the saddle-point approximation, we obtain [47]

$$\sum_{\sigma=\pm 1} \int_{-D}^{D} d\varepsilon n_{\rm F}(\varepsilon) \frac{\rho(\varepsilon)(\varepsilon - \mu_f + h\sigma)}{(\varepsilon - \mu_f + h\sigma)^2 + [\pi \rho(\varepsilon)m^2]^2} + \frac{2}{J} = 0;$$
(4)
$$\sum_{\sigma=\pm 1} \int_{-D}^{D} d\varepsilon n_{\rm F}(\varepsilon) \frac{\rho(\varepsilon)m^2}{(\varepsilon - \mu_f + h\sigma)^2 + [\pi \rho(\varepsilon)m^2]^2} - 1 = 0$$

$$\sum_{t \neq 1} \int_{-D} d\varepsilon n_{\mathrm{F}}(\varepsilon) \frac{d\varepsilon n_{\mathrm{F}}(\varepsilon)}{(\varepsilon - \mu_f + h\sigma)^2 + [\pi \rho(\varepsilon)m^2]^2} - 1 = 0$$
(5)

where $n_{\rm F}(\varepsilon)$ is the Fermi function, *D* is the electrons' bandwidth, and $h \approx (1/2)g_f \mu_{\rm B} B$ describes the Zeeman effect, with g_f the effective *g* factor for the QD extracted from the experimentally observed Zeeman splitting. Equations (4) and (5) can be inverted to find m^2 and μ_f for a given value of *J* and *B*.

From Eqs. (4) and (5) we obtain the values of *m* and μ_f in the limit of $T \to 0$ (we set $T = 6 \times 10^{-4}$ K). For $\varepsilon \gg \Delta_1$, $\rho(\varepsilon)$, to a very good approximation, can be taken to be constant. Let ρ_0 be the value of $\rho(\varepsilon)$ for $\varepsilon \gg \Delta_1$. The value of ρ_0 that enters Eqs. (4) and (5) depends on the effective spatial extension of the magnetic impurity, i.e., in our case, of the defect-bound QD. ρ_0 and *J* are very difficult to estimate, both theoretically and experimentally. On the other hand, *m* and μ_f depend mostly on the product $\rho_0 J$, and not on the separate values of ρ_0 and *J*. We studied the dependence of the Kondo peak on the product of $\rho_0 J$ and found the general result that the peak grows with magnetic field for $\rho_0 J \lesssim 0.2$ and decreases for $\rho_0 J \gtrsim 0.2$. We find that the scaling of the Kondo peak with *B* observed experimentally is best approximated when $\rho_0 J \approx 0.14$. In the remainder we therefore set $\rho_0 J = 0.14$.

We obtain the electrons' Green function at position **R** and energy ω , $G(\mathbf{R}, \mathbf{R}, \omega)$, renormalized by the coupling to the effective magnetic impurity, via the equations

$$G(\mathbf{R}, \mathbf{R}, \omega) = G_0(\mathbf{R}, \mathbf{R}, \omega) + m^2 G_0(\mathbf{R}, \mathbf{R}, \omega) F(\omega) G_0(\mathbf{R}, \mathbf{R}, \omega), \quad (6)$$

$$F(\omega) = [(\omega + i\delta - \mu_f - m^2 G_0(\mathbf{R}, \mathbf{R}, \omega))\tau_0 - (1/2)g_f \mu_{\rm B} B \tau_z]^{-1},$$
(7)

where $G_0(\mathbf{R}, \mathbf{R}, \omega) = -i(\pi/2)\rho(\omega)\tau_0$ is the electrons' bare local Green function, $F(\omega)$ is the Green function for the effective fermionic degrees of freedom f, and δ is a small broadening that we introduce to take into account the effect on the spectra from thermal fluctuations and nonmagnetic disorder. The local DOS at the position of the QD at energy ω , $\rho_{tot}(\omega)$, is then obtained as $\rho_{tot}(\omega) = -\Im[Tr(G)]/\pi$.

Figure 5(b) shows $\rho_{tot}(\omega)$ for different values of *B* obtained via the large-N expansion assuming $\delta = 0.04$ meV. We see that for B = 0, given the vanishing of the DOS as $\varepsilon \to 0$ for superconducting NbSe₂, no peak for $\varepsilon \approx 0$ is present in $\rho_{tot}(\omega)$, indicating the absence of Kondo screening. NRG results [53] show that when $N(\varepsilon) \sim |\varepsilon|^a$ with a > 1/2, and perfect particle-hole symmetry is present, no Kondo effect can be realized. In superconducting NbSe₂ the presence of a magnetic field *B* induces a finite density of states at low energies. This makes possible the establishment of a Kondo cloud and, when *B* is not too large, dominates over the suppression of T_K due to the polarization of **S** induced by the magnetic field. For $B \gtrsim 0.25$ T a peak develops: the softening, at low energies, of the superconducting gap allows the establishment of Kondo screening. At larger *B* the Kondo peak splits, as expected [54].

V. SUMMARY

Our work shows that defect-bound QDs can be used as platforms to probe the interplay between the energy scales associated with the Kondo effect and with superconductivity. This opens a number of interesting future possibilities. First, as discussed above, NbSe₂ is a two-gap superconductor, offering a richer phase space involving both order parameters. Interestingly, NbSe₂ is expected to develop a triplet-order parameter at high B_{\parallel} [55]. This could give rise to a field-driven transition in the type of Kondo effect. Finally, it is interesting to consider coupling QDs to unconventional SCs such as FeTe_{0.55}Se_{0.45} [56], which can be produced using exfoliation, or even to the superconducting states appearing in twisted graphene systems [57].

VI. METHODS

The tunneling measurements are performed using standard low-frequency lock-in techniques in a BlueFors dilution cryostat with a base temperature of 20 mK. An ac excitation of $30\,\mu\text{V}$ is applied across the device between the tunneling electrodes and the Ohmic drain electrode using a Zurich instruments MFLI digital lock-in amplifier (LIA). The superconductor is tuned in and out of the superconducting gap by applying a dc bias voltage (V_{SD}), also obtained from the LIA. The tunneling current reaching the drain is fed into a FEMTO current amplifier. The output of the current amplifier is then fed into a Keithley 2000 digital multimeter to measure I_{dc} and into the LIA input to measure the differential conductance dI/dV as a function of V_{SD}. The magnetic field measurements are performed with the two-axis 9T-3T (Z-Y) superconducting magnet attached to the dilution. The magnet is powered by the commercial power supply from American Magnetic Inc. (AMI), with a resolution of 1 mT (supplied). For resolutions smaller than that, the magnet is powered by a Keithley 2400 SMU in the current source mode. The applied field is evaluated from the current-to-field ratio provided by AMI.

ACKNOWLEDGMENTS

Devices for this study were fabricated at the Center for Nanoscience and Nanotechnology, The Hebrew University. Funding for this work was provided by a European Research Council Starting Grant (No. 637298, TUNNEL), Israel Science Foundation Grant No. 861/19, and BSF Grant No. 2016320. E.R. thanks the Aspen Center for Physics, which is supported by National Science Foundation Grant No. PHY-1607611, where part of this work was conducted, and Kevin Ingersent for very helpful discussions.

- J. Kondo, Resistance minimum in dilute magnetic alloys, Prog. Theor. Phys. 32, 37 (1964).
- [2] W. J. de Haas, J. de Boer, and G. J. van d
 en Berg, The electrical resistance of gold, copper and lead at low temperatures, Physica 1, 1115 (1934).
- [3] D. Goldhaber-Gordon, J. Göres, M. A. Kastner, H. Shtrikman, D. Mahalu, and U. Meirav, From the Kondo Regime to the Mixed-Valence Regime in a Single-Electron Transistor, Phys. Rev. Lett. 81, 5225 (1998).
- [4] J. Nygård, D. H. Cobden, and P. E. Lindelof, Kondo physics in carbon nanotubes, Nature (London) 408, 342 (2000).
- [5] J. Park, A. N. Pasupathy, J. I. Goldsmith, C. Chang, Y. Yaish, J. R. Petta, M. Rinkoski, J. P. Sethna, H. D. Abruña, P. L. McEuen, and D. C. Ralph, Coulomb blockade and the Kondo effect in single-atom transistors, Nature (London) 417, 722 (2002).
- [6] M. R. Buitelaar, T. Nussbaumer, and C. Schönenberger, Quantum Dot in the Kondo Regime Coupled to Superconductors, Phys. Rev. Lett. 89, 256801 (2002).
- [7] A. A. Clerk, V. Ambegaokar, and S. Hershfield, Andreev scattering and the Kondo effect, Phys. Rev. B 61, 3555 (2000).

- [8] C. Buizert, A. Oiwa, K. Shibata, K. Hirakawa, and S. Tarucha, Kondo Universal Scaling for a Quantum Dot Coupled to Superconducting Leads, Phys. Rev. Lett. 99, 136806 (2007).
- [9] A. Levy-Yeyati, A. Martín-Rodero, and E. Vecino, Nonequilibrium Dynamics of Andreev States in the Kondo Regime, Phys. Rev. Lett. 91, 266802 (2003).
- [10] T. Sand-Jespersen, J. Paaske, B. M. Andersen, K. Grove-Rasmussen, H. I. Jørgensen, M. Aagesen, C. B. Sørensen, P. E. Lindelof, K. Flensberg, and J. Nygård, Kondo-Enhanced Andreev Tunneling in InAs Nanowire Quantum Dots, Phys. Rev. Lett. 99, 126603 (2007).
- [11] J. C. Cuevas, A. Levy Yeyati, and A. Martín-Rodero, Kondo effect in normal-superconductor quantum dots, Phys. Rev. B 63, 094515 (2001).
- [12] L. Li, Z. Cao, T. F. Fang, H. G. Luo, and W. Q. Chen, Kondo screening of Andreev bound states in a normal metal-quantum dot-superconductor system, Phys. Rev. B 94, 165144 (2016).
- [13] R. Žitko, J. S. Lim, R. López, and R. Aguado, Shiba states and zero-bias anomalies in the hybrid normal-superconductor Anderson model, Phys. Rev. B 91, 045441 (2015).
- [14] T. S. Jespersen, M. Aagesen, C. Sørensen, P. E. Lindelof, and J. Nygård, Kondo physics in tunable semiconductor nanowire quantum dots, Phys. Rev. B 74, 233304 (2006).
- [15] P. Ajayan, P. Kim, and K. Banerjee, Two-dimensional van der Waals materials, Phys. Today 69, 38 (2016).
- [16] M. M. Ugeda, A. J. Bradley, Y. Zhang, S. Onishi, Y. Chen, W. Ruan, C. Ojeda-Aristizabal, H. Ryu, M. T. Edmonds, H. Z. Tsai, A. Riss, S. K. Mo, D. Lee, A. Zettl, Z. Hussain, Z. X. Shen, and M. F. Crommie, Characterization of collective ground states in single-layer NbSe₂, Nat. Phys. **12**, 92 (2016).
- [17] T. Dvir, F. Massee, L. Attias, M. Khodas, M. Aprili, C. H. L. Quay, and H. Steinberg, Spectroscopy of bulk and few-layer superconducting NbSe₂ with van der Waals tunnel junctions, Nat. Commun. 9, 598 (2018).
- [18] T. Dvir, M. Aprili, C. H. L. Quay, and H. Steinberg, Tunneling into the vortex state of NbSe₂ with van der Waals junctions, Nano Lett. 18, 7845 (2018).
- [19] E. Khestanova, J. Birkbeck, M. Zhu, Y. Cao, G. L. Yu, D. Ghazaryan, J. Yin, H. Berger, L. Forró, T. Taniguchi, K. Watanabe, R. V. Gorbachev, A. Mishchenko, A. K. Geim, and I. V. Grigorieva, Unusual suppression of the superconducting energy gap and critical temperature in atomically thin NbSe₂, Nano Lett. **18**, 2623 (2018).
- [20] W. Zhou, X. Zou, S. Najmaei, Z. Liu, Y. Shi, J. Kong, J. Lou, P. M. Ajayan, B. I. Yakobson, and J.-C. Idrobo, Intrinsic structural defects in monolayer molybdenum disulfide, Nano Lett. 13, 2615 (2013).
- [21] T. Dvir, M. Aprili, C. H. L. Quay, and H. Steinberg, Zeeman Tunability of Andreev Bound States in van der Waals Tunnel Barriers, Phys. Rev. Lett. **123**, 217003 (2019).
- [22] T. R. Devidas, I. Keren, and H. Steinberg, Spectroscopy of NbSe₂ using energy-tunable defect-embedded quantum dots, Nano Lett. **21**, 6931 (2021).
- [23] U. Chandni, K. Watanabe, T. Taniguchi, and J. P. Eisenstein, Evidence for defect-mediated tunneling in hexagonal boron nitride-based junctions, Nano Lett. 15, 7329 (2015).
- [24] M. T. Greenaway, E. E. Vdovin, D. Ghazaryan, A. Misra, A. Mishchenko, Y. Cao, Z. Wang, J. R. Wallbank, M. Holwill, Y. N. Khanin, S. V. Morozov, K. Watanabe, T. Taniguchi, O.

Makarovsky, T. M. Fromhold, A. Patanè, A. K. Geim, V. I. Fal'ko, K. S. Novoselov, and L. Eaves, Tunnel spectroscopy of localised electronic states in hexagonal boron nitride, Commun. Phys. **1**, 94 (2018).

- [25] I. Keren, T. Dvir, A. Zalic, A. Iluz, D. LeBoeuf, K. Watanabe, T. Taniguchi, and H. Steinberg, Quantum-dot assisted spectroscopy of degeneracy-lifted Landau levels in graphene, Nat. Commun. 11, 3408 (2020).
- [26] Y. Noat, J. A. Silva-Guillén, T. Cren, V. Cherkez, C. Brun, S. Pons, F. Debontridder, D. Roditchev, W. Sacks, L. Cario, P. Ordejón, A. García, and E. Canadell, Quasiparticle spectra of 2H-NbSe₂: Two-band superconductivity and the role of tunneling selectivity, Phys. Rev. B **92**, 134510 (2015).
- [27] T. Kiss, T. Yokoya, A. Chainani, S. Shin, T. Hanaguri, M. Nohara, and H. Takagi, Charge-order-maximized momentumdependent superconductivity, Nat. Phys. 3, 720 (2007).
- [28] Y. S. Gani, H. Steinberg, and E. Rossi, Superconductivity in twisted graphene NbSe₂ heterostructures, Phys. Rev. B 99, 235404 (2019).
- [29] O. Millo and G. Koren, What can Andreev bound states tell us about superconductors? Philos. Trans. R. Soc. A. 376, 20140143 (2018).
- [30] B. J. van Wees, P. de Vries, P. Magnée, and T. M. Klapwijk, Excess Conductance of Superconductor-Semiconductor Interfaces Due to Phase Conjugation Between Electrons and Holes, Phys. Rev. Lett. 69, 510 (1992).
- [31] I. K. Marmorkos, C. W. J. Beenakker, and R. A. Jalabert, Three signatures of phase-coherent Andreev reflection, Phys. Rev. B 48, 2811 (1993).
- [32] E. J. H. Lee, X. Jiang, M. Houzet, R. Aguado, C. M. Lieber, and S. De Franceschi, Spin-resolved Andreev levels and parity crossings in hybrid superconductor-semiconductor nanostructures, Nat. Nanotechnol. 9, 79 (2014).
- [33] Z. Scherübl, G. Fülöp, C. P. Moca, J. Gramich, A. Baumgartner, P. Makk, T. Elalaily, C. Schönenberger, J. Nygård, G. Zaránd, and S. Csonka, Large spatial extension of the zero-energy Yu-Shiba-Rusinov state in a magnetic field, Nat. Commun. 11, 1834 (2020).
- [34] M. Pustilnik and L. Glazman, Kondo effect in quantum dots, J. Phys.: Condens. Matter 16, R513 (2004).
- [35] U. Fano, Effects of configuration interaction on intensities and phase shifts, Phys. Rev. 124, 1866 (1961).
- [36] R. S. Deacon, Y. Tanaka, A. Oiwa, R. Sakano, K. Yoshida, K. Shibata, K. Hirakawa, and S. Tarucha, Kondo-enhanced Andreev transport in single self-assembled InAs quantum dots contacted with normal and superconducting leads, Phys. Rev. B 81, 121308(R) (2010).
- [37] A. V. Kretinin, H. Shtrikman, and D. Mahalu, Universal line shape of the Kondo zero-bias anomaly in a quantum dot, Phys. Rev. B 85, 201301(R) (2012).
- [38] W. G. van der Wiel, S. De Franceschi, T. Fujisawa, J. M. Elzerman, S. Tarucha, and L. P. Kouwenhoven, The Kondo effect in the unitary limit, Science 289, 2105 (2000).
- [39] Y. Tanaka, N. Kawakami, and A. Oguri, Numerical renormalization group approach to a quantum dot coupled to normal and superconducting leads, J. Phys. Soc. Jpn. 76, 074701 (2007).
- [40] T. Domański and A. Donabidowicz, Interplay between particlehole splitting and the Kondo effect in quantum dots, Phys. Rev. B 78, 073105 (2008).

- [41] M. R. Gräber, T. Nussbaumer, W. Belzig, and C. Schönenberger, Quantum dot coupled to a normal and a superconducting lead, Nanotechnology 15, S479 (2004).
- [42] R. S. Deacon, Y. Tanaka, A. Oiwa, R. Sakano, K. Yoshida, K. Shibata, K. Hirakawa, and S. Tarucha, Tunneling Spectroscopy of Andreev Energy Levels in a Quantum Dot Coupled to a Superconductor, Phys. Rev. Lett. 104, 076805 (2010).
- [43] Y. Kanai, R. S. Deacon, A. Oiwa, K. Yoshida, K. Shibata, K. Hirakawa, and S. Tarucha, Electrical control of Kondo effect and superconducting transport in a side-gated InAs quantum dot Josephson junction, Phys. Rev. B 82, 054512 (2010).
- [44] X. Xi, Z. Wang, W. Zhao, J. H. Park, K. T. Law, H. Berger, L. Forró, J. Shan, and K. F. Mak, Ising pairing in superconducting NbSe₂ atomic layers, Nat. Phys. **12**, 139 (2016).
- [45] See Supplemental Material at http://link.aps.org/supplemental/ 10.1103/PhysRevB.107.094502 for supplemental Figs. 1 and 2.
- [46] N. Read and D. M. Newns, On the solution of the Coqblin-Schreiffer Hamiltonian by the large-N expansion technique, J. Phys. C: Solid State Phys. 16, 3273 (1983).
- [47] N. E. Bickers, Review of techniques in the large-N expansion for dilute magnetic alloys, Rev. Mod. Phys. 59, 845 (1987).
- [48] R. Bulla, T. A. Costi, and T. Pruschke, Numerical renormalization group method for quantum impurity systems, Rev. Mod. Phys. 80, 395 (2008).

- [49] C. Gonzalez-Buxton and K. Ingersent, Renormalization-group study of Anderson and Kondo impurities in gapless Fermi systems, Phys. Rev. B 57, 14254 (1998).
- [50] E. Rossi and D. K. Morr, Spatially Dependent Kondo Effect in Quantum Corrals, Phys. Rev. Lett. 97, 236602 (2006).
- [51] D. Mastrogiuseppe, A. Wong, K. Ingersent, S. E. Ulloa, and N. Sandler, Kondo effect in graphene with Rashba spin-orbit coupling, Phys. Rev. B 90, 035426 (2014).
- [52] A. Principi, G. Vignale, and E. Rossi, Kondo effect and non-Fermi-liquid behavior in Dirac and Weyl semimetals, Phys. Rev. B 92, 041107(R) (2015).
- [53] K. Ingersent, Behavior of magnetic impurities in gapless Fermi systems, Phys. Rev. B 54, 11936 (1996).
- [54] A. C. Hewson, *The Kondo Problem to Heavy Fermions* (Cambridge University Press, Cambridge, 1993).
- [55] D. Möckli and M. Khodas, Ising superconductors: Interplay of magnetic field, triplet channels, and disorder, Phys. Rev. B 101, 014510 (2020).
- [56] A. Zalic, S. Simon, S. Remennik, A. Vakahi, G. D. Gu, and H. Steinberg, FeTe_{0.55}Se_{0.45} van der Waals tunneling devices, Phys. Rev. B **100**, 064517 (2019).
- [57] Y. Cao, V. Fatemi, S. Fang, K. Watanabe, T. Taniguchi, E. Kaxiras, and P. Jarillo-Herrero, Unconventional superconductivity in magic-angle graphene superlattices, Nature (London) 556, 43 (2018).

Supplementary Information - Kondo Effect in Defect-bound Quantum Dots Coupled to NbSe₂

T. R. Devidas,¹ Tom Dvir,¹ Enrico Rossi,² and Hadar Steinberg^{1,*}

¹The Racah Institute of Physics, The Center for Nanoscience and Nanotechnology, The Hebrew University, Jerusalem 91904, Israel ²Department of Physics, William and Mary, Williamsburg, VA 23187, USA

^{*} hadar@phys.huji.ac.il

I. Supplementary Figure 1

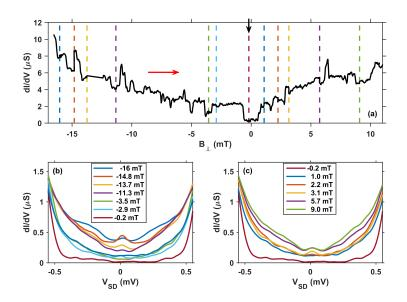


FIG. S1. (a) Differential conductance at zero bias (G_0) as a function of B_{\perp} at mT resolution over an extended range. Red arrow indicates the scan direction. G_0 is the lowest at -0.2 mT, indicated by a black arrow; Subgap differential conductance spectra dI/dV for magnetic field values (b) lower than -0.2 mT and (c) higher than -0.2 mT are shown. The colored dash-lines indicate the magnetic field at which the spectrum was measured.

II. Supplementary Figure 2

The individual sub-gap differential conductance spectra of the QD-NbSe₂ junction, for the magnetic fields shown in Figure 4 in main text, in the range $-0.3 \text{ mV} \le \Delta \le 0.3 \text{ mV}$ are shown in Figure S2. The red dot-dash lines are the background conductance estimated using the function $a_0 + \alpha |x| + \beta x^2$; where a_0 is the conductance at $V_{SD} = 0 \text{ V}$, α and β are coefficients. The values for the a_0 , α and β are tabulated in Table S1.

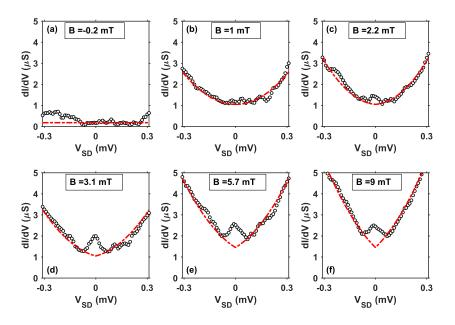


FIG. S2. (a)-(f) Sub-gap differential conductance (dI/dV) spectra of QD-NbSe₂ junction along with the respective background conductance.

Magnetic Field	a_0	α	β
(mT)	(µS)		
-0.2	0.16	0	0
1.0	1.05	0	16
2.2	1.05	0.6	21
3.1	1.05	2.1	16
5.7	1.45	5	18
9.0	1.45	8	18.5

TABLE S1. Coefficients used to obtain the background conductance for dI/dV spectra in Figure S2(a)-(f)